Daksh 2009

Demographics of 8192 Respondents

Total

7.18%

32.27%

42.96%

14.75%

100.00%

10.85% 17.53%

21.03%

21.01% 22.94%

6.64%

2.84%

Family Income

District

District

Bellary

Bng City Bng Rural

Chamarajanagara Chikkaballapura

Chikkamagalore

Chitradurga Dakshina Kannada

Davanagere Dharwad

Gadag

Gulbarga

Hassan

Haveri

Kodagu

Kolar

Koppal

Mandya

Mysore

Raichur

Shimoga

Tumkur

Udupi

Bijapur

Grand Total

Ramanagara

Uttara Kannada

Bidar

Bagalkote

Belagaum

Count of Sno

i dilliny fileoine	
Count of Sno	
Family Income	Total
Under 10000	19.42%
10000 To 25000	23.67%
25001 To 50000	22.29%
50001 To 100000	16.56%
100000 To 250000	12.14%
250001 To 500000	4.68%
500001 To 1000000	0.72%
Above 1000000	0.51%
Grand Total	100.00%

100.00%		
	Education	
	Count of Sno	
Total	Qualification	Total
3.42%	No Education	10.
8.79%	Primary	17.
3.85%	High School	21.
2.92%	PUC	21.
11.26%	Degree	22.
2.13%	Above Degree	6.
1.28%	Grand Total	100.
2.26%		
2.21%	Religion	

2.57%

3.89%

1.39%

3.42%

1.96%

5.85%

3.40%

2.93%

0.92%

2.92%

2.44%

3.42%

4.71%

3.41%

0.84%

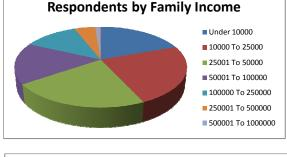
3.40% 5.35%

2.44%

2.92%

3.69%

100.00%





Age Group Count of Sno

Age Grp

21 - 25 26 - 35

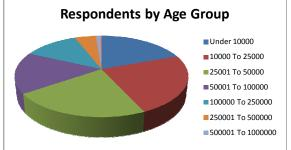
36 - 50

51 - 65

Grand Total

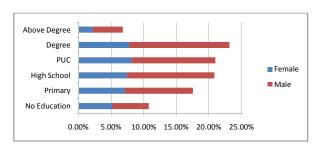
> 65

Count of Sno	
Religion	Total
Christian	8.78%
Hindu	70.40%
Muslim	16.39%
Others	4.44%
Grand Total	100.00%



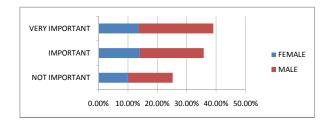
Resident Of

Count of Sno	
Location Type	Total
City	24.15%
Town	16.70%
Village	59.15%
Grand Total	100.00%



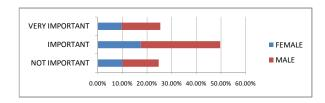
Education by Gender

Count of Sno	Gender		
Qualification	Female	Male	Grand Total
No Education	5.09%	5.65%	10.74%
Primary	7.01%	10.53%	17.54%
High School	7.39%	13.44%	20.82%
PUC	8.06%	12.89%	20.95%
Degree	7.69%	15.46%	23.15%
Above Degree	2.11%	4.70%	6.80%
Grand Total	37.34%	62.66%	100.00%



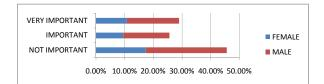
Importance of Candidate

Count of Sno	Gender
Candidate	FEMALE MALE Grand Total
NOT IMPORTANT	9.95% 15.24% 25.19%
IMPORTANT	13.83% 21.94% 35.779
VERY IMPORTANT	13.55% 25.48% 39.04%
Grand Total	37.34% 62.66% 100.00%



Importance of Candidate's Party

Count of Sno	Gender		
Candidate Party	FEMALE	MALE	Grand Total
NOT IMPORTANT	10.17%	14.65%	24.82%
IMPORTANT	17.52%	32.24%	49.76%
VERY IMPORTANT	9.68%	15.74%	25.43%
Grand Total	37.37%	62.63%	100.00%



Importance of Candidate's Caste

ziliportulico or culturalico o cuoto				
	Count of Sno	Gender		
	Candidate Caste/Religion	FEMALE	MALE	Grand Total
	NOT IMPORTANT	17.33%	28.16%	45.49%
	IMPORTANT	9.63%	15.98%	25.60%
	VERY IMPORTANT	10.82%	18.08%	28.91%
	Grand Total	37.78%	62.22%	100.00%